High Performance Functional Programming for Software-Defined Network Control

Andi Voellmy

Yale University

November 5, 2012

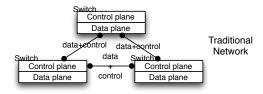
3

Software-Defined Networking (SDN)

SDN argues that networks should be easy to program.

Today's network infrastructure lacks programmability:

- Many commercial devices lack expressive, programmatic API.
- Typically requires programming distributed protocol, because control plane is distributed.



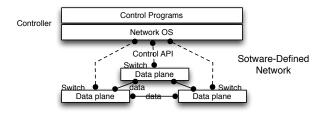
The SDN Paradigm

Write a program, not a protocol.

- Input: network state
- Output: device configurations

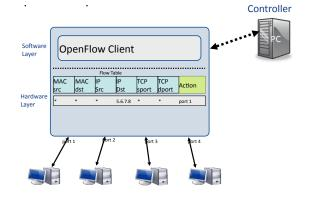
E.g. Program Dijkstra algorithm, not distance-vector routing protocol.

Introduce a "Network OS" layer to implement programming abstraction.

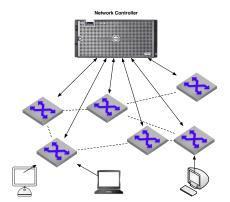


SDN Technology: OpenFlow (OF)

- Hardware-independent abstraction of today's Ethernet switches.
- Flexible forwarding abstraction.
- Specification statistics that are collected.
- Network protocol to configure forwarding behavior and read state.



One Controller to Rule Them All



Write a single, ordinary program with global visibility to control the entire network.

Control Load in a Data Center

Tavakoli (HotNets'09) estimate data center demands:

- Hundreds to thousands of switches.
- 2 million virtual machines.
- 20 million new TCP sessions per second.
- 10 ms latency required.
- Best single-threaded controller (C++, CPU bounded) served 30K requests per second with 10ms latency.
- .:. 667 controllers needed.

But there is some reason for hope

- Optimize controller's single-threaded speed: use fewer CPU cycles.
- Multicores: core counts are rapidly increasing and the entire multicore architecture is highly parallelized.

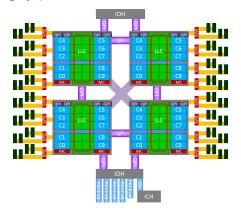


Figure : Intel Xeon Westmere E74 4 node, 10 core system

Multicore-Nettle (McNettle)

A library that allows users to write control programs with a simple concurrent programming model and that automatically executes effectively on multicore NUMA servers.

Simple control programs written with McNettle can serve over 20 million flow requests per second with sub 10ms response time, making use of about 50 cores.

Control programs are written in Haskell, a high-level functional programming language with many convenient programming features, especially high-level concurrency constructs.

・ 同 ト ・ ヨ ト ・ ヨ ト

Multicore-Nettle (McNettle)

A library that allows users to write control programs with a simple concurrent programming model and that automatically executes effectively on multicore NUMA servers.

Simple control programs written with McNettle can serve over 20 million flow requests per second with sub 10ms response time, making use of about 50 cores.

Control programs are written in Haskell, a high-level functional programming language with many convenient programming features, especially high-level concurrency constructs.

Multicore-Nettle (McNettle)

A library that allows users to write control programs with a simple concurrent programming model and that automatically executes effectively on multicore NUMA servers.

Simple control programs written with McNettle can serve over 20 million flow requests per second with sub 10ms response time, making use of about 50 cores.

Control programs are written in Haskell, a high-level functional programming language with many convenient programming features, especially high-level concurrency constructs.

Outline



2 McNettle Programming Model

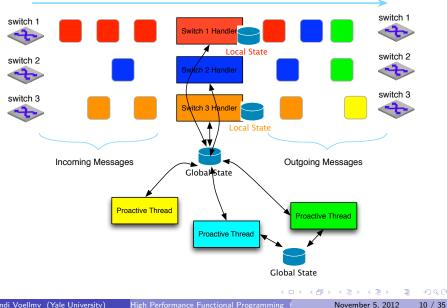
3 McNettle Implementation

4 Evaluation

___ ▶

э

Programming Model: Proactive Threads



Starting the control server:

 $startServer :: ServerParams \rightarrow (Features \rightarrow IO \ Handler) \rightarrow IO \ ()$

A *Handlers* is a function from messages to computations that output commands:

type Handler = SwitchMessage \rightarrow Reaction ()

Messages represented by a data type:

data SwitchMessage = Init Features | PacketIn PacketIn | ...

Computations that send commands to switches:

forward :: PacketIn \rightarrow ForwardingAction \rightarrow Reaction () forwardWithExactRule :: PacketIn \rightarrow ForwardingAction \rightarrow ...

A (10) F (10)

Starting the control server:

 $startServer :: ServerParams \rightarrow (Features \rightarrow IO \ Handler) \rightarrow IO \ ()$

A *Handlers* is a function from messages to computations that output commands:

type $Handler = SwitchMessage \rightarrow Reaction ()$

Messages represented by a data type:

data SwitchMessage = Init Features | PacketIn PacketIn | ...

Computations that send commands to switches:

forward :: PacketIn ightarrow ForwardingAction ightarrow Reaction () forwardWithExactRule :: PacketIn ightarrow ForwardingAction ightarrow ...

(人間) トイヨト イヨト

Starting the control server:

 $startServer :: ServerParams \rightarrow (Features \rightarrow IO \ Handler) \rightarrow IO \ ()$

A *Handlers* is a function from messages to computations that output commands:

type $Handler = SwitchMessage \rightarrow Reaction ()$

Messages represented by a data type:

data SwitchMessage = Init Features | PacketIn PacketIn | ...

Computations that send commands to switches:

forward :: PacketIn ightarrow ForwardingAction ightarrow Reaction () forwardWithExactRule :: PacketIn ightarrow ForwardingAction ightarrow ...

- 4 同 6 4 日 6 4 日 6

Starting the control server:

. . .

startServer :: ServerParams \rightarrow (Features \rightarrow IO Handler) \rightarrow IO ()

A Handlers is a function from messages to computations that output commands:

type Handler = SwitchMessage \rightarrow Reaction ()

Messages represented by a data type:

data SwitchMessage = Init Features | PacketIn PacketIn | ...

Computations that send commands to switches:

forward :: PacketIn \rightarrow ForwardingAction \rightarrow Reaction () forwardWithExactRule :: PacketIn \rightarrow ForwardingAction \rightarrow ...

McNettle Examples

Flood everything:

main = runServer params makeHandler makeHandler features = return handler handler (PacketIn pkt) = forward pkt flood handler _ = return ()

Clear table at startup:

handler (Init features) = clearTable (switchID features)

McNettle Examples

Flood everything:

main = runServer params makeHandler makeHandler features = return handler handler (PacketIn pkt) = forward pkt flood handler _ = return ()

Clear table at startup:

handler (Init features) = clearTable (switchID features)

McNettle Examples

Install a flood rule:

handler (Init features) =
 do clearTable (switchID features)
 installRule (switchID features) any flood defaultOpts

McNettle Examples: MAC Learning

```
\begin{array}{l} \mbox{handler table (PacketIn pkt) =} \\ \mbox{do let } hdr = etherHeader pkt \\ insertMac (etherSrc hdr) (inPort pkt) table \\ result \leftarrow lookupMac (etherDst hdr) table \\ \mbox{case result of} \\ Nothing \rightarrow forward pkt flood \\ Just port \rightarrow \\ forwardWithExactRule pkt (phyPort port) defaultOpts \end{array}
```

McNettle Examples: Local vs. Global State

Local:

main = runServer params makeHandler
makeHandler features =
 do table ← newMacTable
 return (handler table)

Global:

main = do table ← ConcurrentMacTable.newMacTable runServer params (makeHandler table) makeHandler table features = return (handler table)

McNettle Examples: Local vs. Global State

Local:

main = runServer params makeHandler
makeHandler features =
 do table ← newMacTable
 return (handler table)

Global:

main = do table ← ConcurrentMacTable.newMacTable runServer params (makeHandler table) makeHandler table features = return (handler table)

Programming Concurrent Shared State

Haskell provide us with several options; use each where appropriate:

- CAS, atomic-update for busy-waiting synchronization.
- *MVar* for blocking synchronization.
- Software Transactional Memory (STM) offers high-level, composable concurrency constructs.

STM Example: Bandwidth Reservation

- Applications request a path with reserved bandwidth.
- Many requests are received concurrently at origin different switches.
- Programming with fine-grained locks on each link capacity can lead to deadlocks, e.g.
 - executing reservation (A, B) in thread 1
 - reservation (B, A) in thread 2
 - lock (t_1, A) ; lock (t_2, B) deadlock



STM Example: Bandwidth Reservation

STM makes this easy: use a transaction variable *TVar* to hold the capacity on each link; put them all in a dictionary indexed by link.

To reserve a link:

```
reserveLink vars amt link =

do let v = varForLink vars link

current ← readTVar v

let remaining = current - amt

when (remaining < 0) retry

writeTVar v remaining
```

Executing retry causes transaction to try again later, blocking the caller.

Implementation waits until a TVar accessed by the transaction is updated.

To reserve a path:

reservePath vars amt path = forM path (λ link \rightarrow reserveLink vars amt link)

To execute it, blocking until it succeeds:

atomically (reservePath vars amt path)

Notice:

- Deadlock impossible
- Atomicity: either every link on the path or no links are updated.
- Isolation: a partially completed transaction can't cause another to fail.
- Composable: Path reservation composed of smaller transactions.

Outline

Introduction

2 McNettle Programming Model

3 McNettle Implementation

4 Evaluation

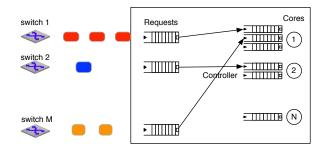
McNettle Implementation

Fast and scalable implementations of key components:

- Scheduling work on cores
- IO event notification
- OF protocol implementation
- Garbage collection (GC)

McNettle Implementation: Scheduler

Schedule work on cores efficiently, subject to the constraint that messages from each switch are processed in order.

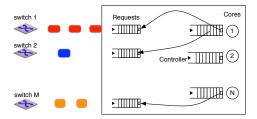


McNettle Implementation: Scheduler

Piggyback on GHC's thread scheduler: use one Haskell thread per switch, exclusively servicing that switch's messages.

GHC Scheduler:

- One run queue per core.
- Each core services queue in round robin order.
- Work-pushing load balancing.



Between running threads, scheduler checks for idle cores, divides work evenly among idle cores.

Problem: Under light load, cores are often idle and switch handlers are transferred back and forth between cores; bad for cache locality of switch handlers and causes contention on run queues.

Solution: Keep running average of run queue lengths of each core and transfer only to improve the balance.

GHC's IO Manager

To wait for a socket to be ready, a thread:

- creates an empty *MVar*
- inserts the *MVar*, file descriptor and event in a callback table, and registers with global epoll object,
- blocks on *MVar*, causing scheduler to remove the thread from run queue.
- when unblocked, remove callback and unregister from epoll object.

GHC includes an IO manager thread that loops on $epoll_wait$

• For each ready FD: fill the *MVars* of waiters, causing scheduler to move waiters to run queues.

Problems in GHC's IO Manager

(1) Global callback table is protected by a single, heavily contended lock

- unblocked threads have to remove their *MVars* and then interfere.
- threads with nothing to do prevent IO loop from notifying threads with something to do!
- Single IO loop is sequential bottleneck

Bottlenecks caused large latencies.

Parallelized IO Manager

We implemented a new IO manager:

- Parallelized IO loop: one loop per core.
- Reduce contention on callback table: a waiter registers with the callback table on the core it is running on.
- Streamline IO loop

70x reduction in latency using work balancing stabilization & parallel IO manager versus GHC 7.4

Garbage Collection

GC is a significant cost.

Using large (128MB) nursery size reduces GC frequency, improving performance.

But then pause times became large:

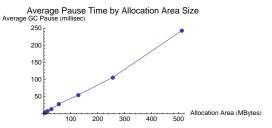


Figure : Average GC pause time for different allocation areas (generation 0) when running the local learning controller with 40 cores and 500 switches.

GC Pause Times

- GHC's GC is parallel, stop the world, generational collector.
- Each core has a private nursery to allocate from.
- At end of GC, nurseries are cleared; requires traversing block descriptors for the entire nursery; worse on large nurseries.
- Sequential in GHC 7.4.1
- Embarassingly parallel. Modify to have each core clear its nursery in parallel. Parallelizes and avoids cache thrashing.
- Reduces pause times by 10x.
- With 128 MB allocation area: under 10ms average pause time.

Outline

1 Introduction

- 2 McNettle Programming Model
- 3 McNettle Implementation



э.

30 / 35

< 67 ▶

Hardware: Control Server

- 8 Intel(R) Xeon(R) CPU E7- 8850 2.00GHz,
- each with 10 cores, 24MB smart cache, 32MB L3 cache
- Four 10Gbps Intel NICs
- Linux 3.4.0.0, ixgbe 3.9.17 drivers





Hardware: Workload Servers and Switch

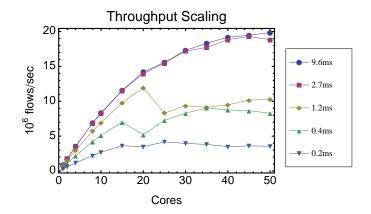
Generate workload by simulating switches on up to 9 workload servers and 12 NICs.

All servers networked with 10Gbps or 1Gbps ports through an HP switch.

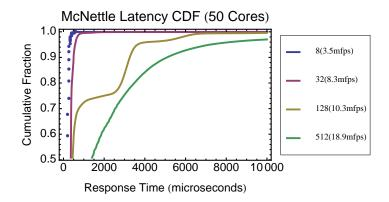




Throughput for MAC Learning



Latency for MAC Learning



Comparison with Beacon, NOX-MT

