# A different kind of functional language

John Reppy

University of Chicago / NSF

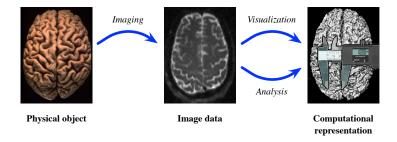
November 2012

# Parallel languages research

- Manticore: Parallel SML (PML)
- ► Nesl/GPU
- Diderot

Joint work with Gordon Kindlmann, Charisee Chiw, Lamont Samuels, Nick Seltzer.

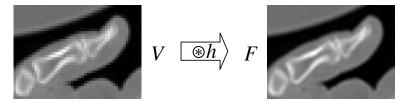
# Why image analysis is important



- Scientists need software tools to extract structure from many kinds of image data.
- Creating new analysis/visualization programs is part of the experimental process.
- ► The challenge of getting knowledge from image data is getting harder.

- We are interested in a class of algorithms that compute geometric properties of objects from imaging data.
- These algorithms compute over a continuous tensor field F (and its derivatives), which are reconstructed from discrete data using a separable convolution kernel h:

$$F = V \circledast h$$



Discrete image data

Continuous field


#### Example applications include

- Direct volume rendering (requires reconstruction, derivatives).
- ► Fiber tractography (requires tensor fields).
- Particle systems (requires dynamic numbers of computational elements).



Example applications include

- Direct volume rendering (requires reconstruction, derivatives).
- Fiber tractography (requires tensor fields).
- Particle systems (requires dynamic numbers of computational elements).



Example applications include

- Direct volume rendering (requires reconstruction, derivatives).
- Fiber tractography (requires tensor fields).
- Particle systems (requires dynamic numbers of computational elements).



Example applications include

- Direct volume rendering (requires reconstruction, derivatives).
- Fiber tractography (requires tensor fields).
- Particle systems (requires dynamic numbers of computational elements).

#### Diderot

Diderot is a parallel DSL for image analysis and visualization algorithms.

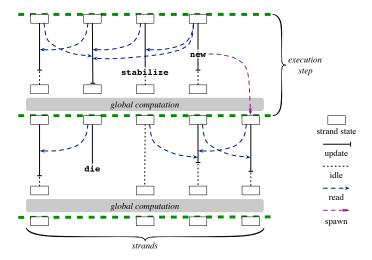
Its design models the algorithmic structure of its application domain: independent strands computing over continuous tensor fields.

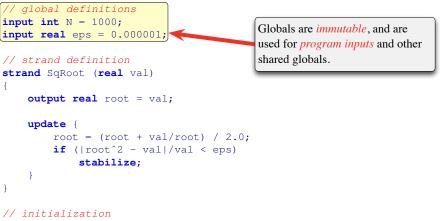
#### A DSL approach provides

- Improve programmability by supporting a high-level mathematical programming notation.
- Improve performance by supporting efficient execution; especially on parallel platforms.

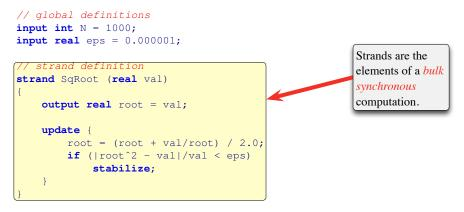
## Diderot parallelism model

Bulk-synchronous parallel with "deterministic" semantics.

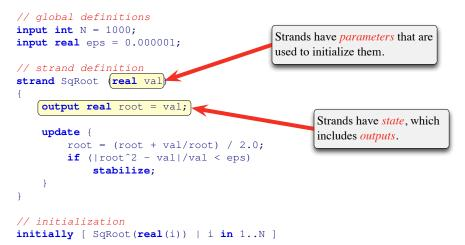


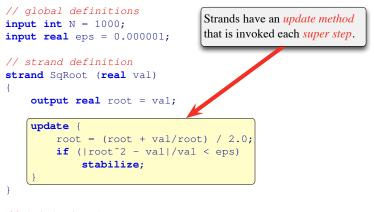


```
initially [ SqRoot(real(i)) | i in 1..N ]
```

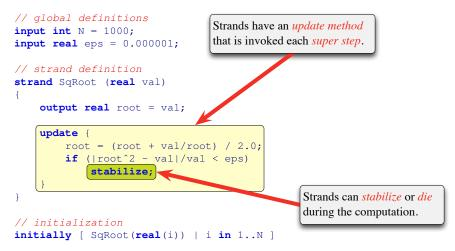


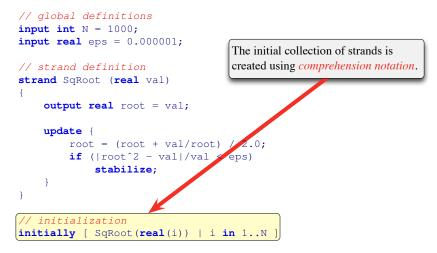
```
// initialization
initially [ SqRoot(real(i)) | i in 1..N ]
```





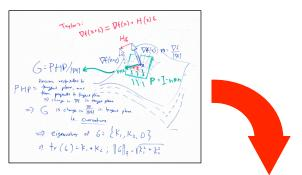
```
// initialization
initially [ SqRoot(real(i)) | i in 1..N ]
```





#### Diderot

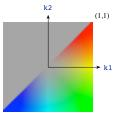
## Programmability: from whiteboard to code




```
vec3 grad = -\nabla F(pos);
vec3 norm = normalize(grad);
tensor[3,3] H = \nabla \otimes \nabla F(pos);
tensor[3,3] P = identity[3] - norm\otimesnorm;
tensor[3,3] G = -(P \bullet H \bullet P) / |grad|;
real disc = sqrt(2.0*|G|^2 - trace(G)^2);
real k1 = (trace(G) + disc)/2.0;
real k2 = (trace(G) - disc)/2.0;
```

#### Example — Curvature

```
field#2(3)[] F = bspln3 @ image("guad-patches.nrrd");
field#0(2)[3] RGB = tent (*) image("2d-bow.nrrd");
strand RayCast (int ui, int vi) {
  . . .
  update {
    . . .
    vec3 grad = -\nabla F(pos);
    vec3 norm = normalize(grad);
    tensor[3,3] H = \nabla \otimes \nabla F(pos);
    tensor[3,3] P = identity[3] - norm@norm;
    tensor[3,3] G = -(P \bullet H \bullet P)/[grad];
    real disc = sqrt(2.0*|G|^2 - trace(G)^2);
    real k1 = (trace(G) + disc)/2.0;
    real k2 = (trace(G) - disc)/2.0;
    vec3 matRGB = // material RGBA
         RGB([max(-1.0, min(1.0, 6.0*k1))]
              max(-1.0, min(1.0, 6.0*k2))]);
    . . .
```







#### Example — 2D Isosurface

```
int stepsMax = 10;
. . .
strand sample (int ui, int vi) {
  output vec2 pos = ···;
// set isovalue to closest of 50, 30, or 10
  real isoval = 50.0 if F(pos) >= 40.0
             else 30.0 if F(pos) >= 20.0
             else 10.0:
  int steps = 0;
  update {
    if (inside(pos, F) && steps <= stepsMax)</pre>
    // delta = Newton-Raphson step
      vec2 delta = normalize(\nabla F(pos)) * (F(pos) - isoval)/|\nabla F(pos)|;
      if (|delta| < epsilon)</pre>
        stabilize;
      pos = pos - delta;
      steps = steps + 1:
    else die;
```

## Fields

► Fields are functions from  $\Re^d$  to tensors.  $field#k(d)[d_1, ..., d_n]$ *dimension of domain shape of range* 

where  $k \ge 0$ , d > 0, and the  $d_i > 1$ .

- Diderot provides higher-order operations on fields:  $\nabla$ ,  $\nabla \otimes$ , *etc.*.
- Diderot also lifts tensor operations to work on fields (e.g., +).

# Applying tensor fields

A field application  $F(\mathbf{x})$  gets compiled down into code that maps the world-space coordinates to image space and then convolves the image values in the neighborhood of the position.

$$\begin{array}{c|c} V & \hline \circledast h \\ \hline & F \\ \hline & \mathbf{M}^{-1} \end{array}$$

Discrete image data

Continuous field

#### In 2D, the reconstruction is

$$F(\mathbf{x}) = \sum_{i=1-s}^{s} \sum_{j=1-s}^{s} V[\mathbf{n} + \langle i, j \rangle] h(\mathbf{f}_{x} - i) h(\mathbf{f}_{y} - j)$$

where *s* is the support of *h*,  $\mathbf{n} = \lfloor \mathbf{M}^{-1} \mathbf{x} \rfloor$  and  $\mathbf{f} = \mathbf{M}^{-1} \mathbf{x} - \mathbf{n}$ .

# Applying tensor fields (continued ...)

In general, compiling the field applications is more challenging.

For example, we might have

**field#**2(2)[] F = h  $\circledast$  V; ...  $\nabla$ (s \* F)(x)...

The first step is to normalize the field expressions.

$$\nabla(s * (V \circledast h))(x) \implies (s * (\nabla(V \circledast h)))(x)$$
$$\implies s * ((\nabla(V \circledast h))(x))$$
$$\implies s * (V \circledast (\nabla h))(x)$$

In the implementation, we view  $\nabla$  as a "tensor" of partial-derivative operators

$$\nabla = \begin{bmatrix} \frac{\partial}{\partial x} \\ \frac{\partial}{\partial y} \end{bmatrix} \qquad \qquad \nabla \otimes \nabla = \begin{bmatrix} \frac{\partial^2}{\partial x^2} & \frac{\partial^2}{\partial xy} \\ \frac{\partial^2}{\partial xy} & \frac{\partial^2}{\partial y^2} \end{bmatrix}$$

# Applying tensor fields (continued ...)

Each component in the partial-derivative tensor corresponds to a component in the result of the application.

$$\begin{aligned} \nabla(s * F)(x) &= s * (V \circledast (\nabla h))(x) \\ &= s * (V \circledast \begin{bmatrix} \frac{\partial}{\partial x} \\ \frac{\partial}{\partial y} \end{bmatrix} h)(x) \\ &= s * \begin{bmatrix} \sum_{i=1-s}^{s} \sum_{j=1-s}^{s} V[\mathbf{n} + \langle i, j \rangle] \frac{h'}{h'} (\mathbf{f}_{x} - i) h(\mathbf{f}_{y} - j) \\ \sum_{i=1-s}^{s} \sum_{j=1-s}^{s} V[\mathbf{n} + \langle i, j \rangle] h(\mathbf{f}_{x} - i) \frac{h'}{h'} (\mathbf{f}_{y} - j) \end{bmatrix} \end{aligned}$$

A later stage of the compiler expands out the evaluations of h and h'. Probing code has high arithmetic intensity and is trivial to vectorize.

## Normalization

- The current compiler uses "direct-style" notation when normalizing tensor and field expressions.
- ► This approach does not extend to some interesting operations, such as ∇×.
- Expanding tensor operations to their scalar subcomputations is unwieldy.
- Einstein Index Notation (EIN) provides a compact representation of tensor expressions.
- New IR operator,

$$\lambda \bar{T}.\langle e \rangle_{\alpha}$$

whose semantics are specified by the EIN expression e, where  $\overline{T}$  are tensor parameters and  $\alpha$  is a multi-index that determines the shape of the result.

# Einstein Index Notation (continued ...)

- Concise specification of families of operators. For example,
   λ(u, v). ⟨u<sub>αi</sub>v<sub>iβ</sub>⟩<sub>αβ</sub> covers dot product, matrix-vector multiplication,
   matrix-matrix multiplication, etc.
- Code and data-representation synthesis (need cache-friendly and SSE-friendly mappings).
- Automatic discovery of linear-algebra identities.

# Optimizing tensor operations

Consider the expression  $trace(a \otimes b)$ .

This Diderot expression is represented in the compiler as

**let**  $M = (\lambda(u, v), \langle u_i v_j \rangle_{ij})(a, b)$  **let**  $t = (\lambda X, \langle X_{kk} \rangle)(M)$ *in* t

substitution of the definition of M for X yields

let  $t = (\lambda(u, v). \langle u_k v_k \rangle)(a, b)$ in t

Replaces a rewrite rule: Trace(Outer(u, v))  $\Rightarrow$  Dot(u, v).

# Optimizing tensor operations

Consider the expression  $trace(a \otimes b)$ .

This Diderot expression is represented in the compiler as

$$\begin{split} & \texttt{let } M = (\lambda(u,v).\langle u_i v_j \rangle_{ij})(a,b) \\ & \texttt{let } t = (\lambda X.\langle X_{kk} \rangle)(M) \\ & \texttt{in } t \end{split}$$

substitution of the definition of M for X yields

let 
$$t = (\lambda(u, v), \langle u_k v_k \rangle)(a, b)$$
  
in  $t$ 

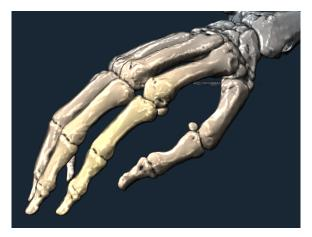
Replaces a rewrite rule: Trace(Outer(u, v))  $\Rightarrow$  Dot(u, v).

## Related work

Other examples of parallel DSLs:

- ► Liszt: embedded DSL for writing mesh-based PDE solvers.
- ► Shadie: DSL for volume rendering applications.
- Spiral: program generator for DSP code.

# Questions?



http://diderot-language.cs.uchicago.edu

#### Thanks to NVIDIA and AMD for their support.